




Republic of the Philippines **Department of Education** Regional Office IX, Zamboanga Peninsula







English

Quarter 3 – Module 2: Create and Expand Word Clines



Name of Learner: Grade & Section: Name of School:

English – Grade2 Alternative Delivery Mode Quarter 3 – Module 2: Word Clines First Edition, 2020

Republic Act 8293, section 176 states that: No copyright shall subsist in any work of the Government of the Philippines. However, prior approval of the government agency or office wherein the work is created shall be necessary for the exploitation of such work for a profit. Such agency or office may, among other things, impose as a condition the payment of royalties.

Borrowed materials (i.e., songs, stories, poems, pictures, photos, brand names, trademarks, etc.) included in this module are owned by their respective copyright holders. Every effort has been exerted to locate and seek permission to use these materials from their respective copyright owners. The publisher and authors do not represent nor claim ownership over them.

Published by the Department of Education Secretary: Leonor Magtolis Briones Undersecretary: Diosdado M. San Antonio

Development Team	of the Module
-------------------------	---------------

Writer: Liezl B. Angeles Editors: Rickshell M. Flores Aljanna S. Saral-Hairun Reviewer: Valeriafides G. Corteza, PhD Layout Artists: Gulam-Hasan C. Hairun Aljanna S. Saral-Hairun Management Team: Roy C. Tuballa, EMD.JD.CESO VI Jay S. Montealto, CESO VI Norma T. Francisco, DM Mildred D. Dayao, Ed.D. Valeriafides G. Corteza, PhD Aida Coyme, EdD

Printed in the Philippines

Department of Education Region IX – Zamboanga Peninsula

Office Address:	Pres. Corazon C. Aquino Regional Government
	Center, Balintawak, Pagadian City,
	Zamboanga del Sur Province 7016
Telefax:	(062) 215-3753, 215-3751, 991-1907, 215-3789
E-mail Address:	region9@deped.gov.ph



What I Need to Know

Learning to read is about listening and understanding and working out what's printed on the page. Children should be exposed to a wide range of words. This will help build the vocabulary and improve understanding.

This lesson will expand the knowledge of using word clines. After going through this module, you are expected to:

a. Create and expand word clines.



Directions: Look for a word that can be used instead of the underlined word in the sentence. Choose the letter of the best answer. Write your answer on a separate sheet of paper.

1	. The boy is <u>ha</u> a. elegant	<u>ppy</u> . b. delighted	c. fair	d. kind
2	. I love to wate a. comical	ch <u>funny</u> videos b. gracious		d. large
3	. Lorenzo is a <u>s</u> a.jolly	<u>mart</u> kid. b. cute	c. clever	d. tiny
4	. That is a <u>hug</u> a a. small	<u>e</u> building. b. wide	c. big	d. thick
5	. Mother move a. fast	es <u>quick</u> in the k b. slow		d. careless

Lesson

WORD CLINES

Word cline is a scale of language items that goes from one extreme to another. For example, when talking about temperature, we can choose from a range of words; freezing, cold, cool, warm, hot, boiling, sweltering.

The words may be similar in meaning or synonymous to each other. Still, when we put/group them, the intensity and the degree of the meaning of the words differ, it becomes easier for us to differentiate one from the other.

A word cline makes differentiating words easier.

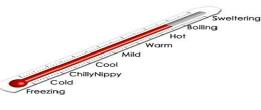


What's In

Word cline is a string of words arranged in terms of strength or intensity of the word/phrase representing a certain idea.

Words can have nearly the same meaning but are different in degrees. Identifying words in a cline can help improve vocabulary. Word clines are scales of language that go from one extreme to another.





What's New

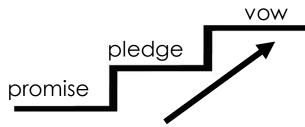
Directions: Write **TRUE** if the set of words are arranged according to their strength and arrange the words if not. Write your answer on a separate sheet of paper.

- ____1. warm, hot, boiling
- _____2. tiny, small, little
 - ____3. big, huge, gigantic



What Is It

A word cline makes differentiating words easier. For example, the words promise, pledge, and vow all seem to have a similar meaning. One can arrange these three words by their strength.



Word clines are useful in conveying and clarifying language, a visual representation of meaning, highlighting shades of meaning.

The following examples of words in cline:

*mumble, whisper, say *called, shouted, yelled *small, tiny, little *rough, hard, firm *sad, unhappy, upsetting *big, huge, gigantic *freezing, cold, chilly *good, well done, excellent *warm, hot, boiling



What's More

Directions: Arrange the following words in ascending order by strength. Write 1-3 to show their order. Write your answers on a separate sheet of paper.

1 firm	2. <u>yelled</u>	3mumble
rough	shouted	whisper
hard	called	say



What I Have Learned

- 1. What is a word cline?
- 2. Why are word clines useful?



What I Can Do

Directions: What word is missing to complete the given description of each picture in a cline? Write the correct answer on a separate sheet.



- freezing, _____, chilly
- a. cool
- b. cold
- c. mild
- d. frost

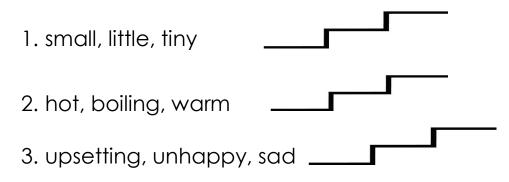


- sad, unhappy, _____
- a. lonely
- b. alone
- c. lost
- d. upsetting



Assessment

Directions: Arrange the following words in cline in terms of strength.





What I Can Do

What I Have Learned

5' D' 1. B

5. а

л.⁴. с

э. с

Ъ. а

d.1

wonЯ I ЈъћW

3. Sad, unhappy, upsetting

3,2,1

3,2,1

3,2,1

What's More

.5

 $\mathbf{5}$

.ι

- 2. Warm, hot, boiling

Jnsmesser

representation of meaning, highlighting shades of meaning.

3. True

1. True

wan s'janw

5

little 2. Small, tiny,

1. Word cline makes differentiating words easier.

2. Word clines are useful in conveying and clarifying language, a visual

- 1. Small, tiny, little

References:

Word Cline. Pinterest. December 18, 2020 https://www.pinterest.ph/snehalataramachandran/word-cline/

Word Cline. Professional Development Service for Teachers December 16, 2020 https://pdst.ie/sites/default/files/Word%20Cline.pdf

Development Team of the Module

Writer: Liezl B. Angeles Editors: Rickshell M. Flores Aljanna S. Saral-Hairun Reviewer: Valeriafides G. Corteza, PhD Layout Artists: Gulam-Hasan C. Hairun Aljanna S. Saral-Hairun Management Team: Roy C. Tuballa, EMD.JD.CESO VI Jay S. Montealto, CESO VI Norma T. Francisco, DM Mildred D. Dayao, Ed.D. Valeriafides G. Corteza, PhD Aida Coyme, EdD