



Republic of the Philippines

## Department of Education

Regional Office IX, Zamboanga Peninsula



1



# **ENGLISH**

Quarter 4 – Module 6: Sort and Classify Familiar Words Into Basic Categories (Colors, Shapes, Foods, etc.)



Name of Learner:	
Grade and Section:	/(3/)
School:	



# What I Need to Know

Word is the element of speech or writing, it is also use to form a sentence. Through this module you will be able to understand words by sorting and classifying into their basic categories and may lead you to develop your skill in comprehension.

The target to be attained in this module is:

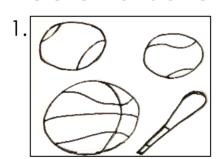
### **Learning Competency:**

➤ Sort and classify familiar words into basic categories (colors, shapes, foods, etc.) EN1, V-Iva-e-3

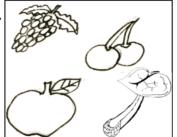


# **What I Know**

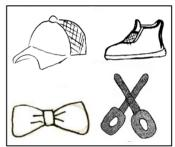
**Direction:** In each group of pictures in the box, encircle the one that is different from the rest.




2.




3.



4.



5.





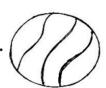
# What's In

**Directions**: Study the picture and encircle the correct word in the box to complete the sentence.

- 1. The lady has a short long hair.
- 2. The mouse is big small.



- 4. The color of the sky is yellow blue
- 5. The ball is round oblong.




# What's New

You enjoyed answering the activity above, now you will surely enjoy reading the story about Friendly Trees.

### **Friendly Trees**

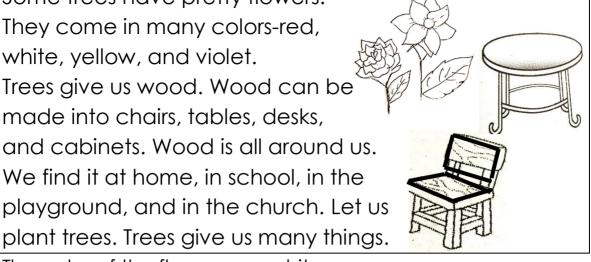
Many trees give us fruits to eat. Some of these are mango, santol, and durian. Others are caimito, mabolo, duhat, and chico. These fruits taste good. They make us healthy and strong, too.



Some trees have pretty flowers.

They come in many colors-red, white, yellow, and violet.

Trees give us wood. Wood can be made into chairs, tables, desks, and cabinets. Wood is all around us. We find it at home, in school, in the playground, and in the church. Let us



The color of the flowers are white.

The shape of the table is round.

The shape of the chair is square.



## What is it

**Directions:** Group the following words taken from the story to its category.

caimito violet duhat yellow tables cabinets

Foods	colors	shapes



# What's more

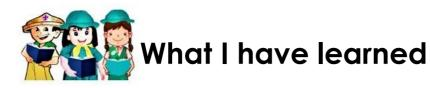
**Directions:** Connect the words into their basic category as to color, shape and food.

- 1. round table •
- 2. red balloon •
- 3. mango
- 4. candy
- 5. desks





food



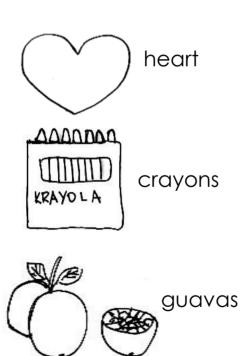
In this module, I have learned that	in sorting and
classifying familiar words we need to co	ategorize it into
, and	




# What I can do

**Directions:** Write the words in its corresponding categories using the pictures below.

color	shape	food







**Directions:** Sort and classify the following into **color, shape**, and **food**. Write the correct answer on the blank.

1. ball	4. red roses
desk	blue sky
table	dark cloud
2. banana	5. star
apple	marble
orange	bottle
3. mirror glass chalk board	



# **Additional Activities**

**Directions:** Give example for every category:

Food	Shapes	Colors

## References

English Activity Sheets G1 Pp. 67 Expressways Reading and Language Textbook Pp. 257-258

# **Answer Keys:**

Assessment
1. shape
2. food
3. shape
3. shape

Iechon	nioo	yellow sunflower
anavas	heat	cıayon
booł	ədpys	Color

### Myat I cau qo

color, shape, and food

### What I have learned

1. Shape 4. Food 3. Food 3. Food

### Myat's more

əldbt	†əloiv	duhat
tənidbə	yellow	otimipo
spape	color	bool

#### What is it

What's in
1. short
2. small
3. fat

3. scissors

J. baseball bat 4. fork and spoon 5. leaf

Myat I know

#### **DEVELOPMENT TEAM**

Writer: Analie G. Camanse CP#0917 326 6283

Co-writer: Ajira S. Bapora Illustrator: Julie Ann J. Ariola

Layout Artist: Glen Mark B. Zamora

Management Team: Julieto H. Fernandez, Ed. D., CESO VI

SDS-Isabela City

Maria Laarni T. Villanueva, Ed. D., CESE

ASDS-Isabela City

Henry R. Tura, CID Chief

Elsa A. Usman, EPS, LR Supervisor

Helen De Leon, EPS-English, Module Coordinator