



Republic of the Philippines

Department of Education

Regional Office IX, Zamboanga Peninsula



1

Name of School:



ENGLISH

Quarter 4 – Module 2: Describing Words for People and Objects: Color, Shape & Size



COLA	

What I Need To Know

As a pupil, you need to know how to recognize people and objects around you through color, shape and size.

This module will help you:

Learning Objective:

- 1. Recognize describing words for people, objects, things, and places (color, shape, size, height, weight, length, distance, etc.). (EN1G-IVf-j-5)
- 1.1 Recognize describing words for people and objects. (color, shape and size)

В.

What I Know

Directions: Draw a line to connect the word that describes the picture.

1. fat

2. black

3. beautiful C.

4. big D.

5. triangle E.



Directions: Encircle the three (3) words that describes the children below.



beautiful

angry

sleepy

happy

short



What's New

Directions: Read the sentence carefully and answer the

following questions.

The tall thin boy is holding a red, green and blue balloons.



- 1. Who hold the balloons? _____
- 2. What are the colors of the balloons? _____
- 3. How many balloons are there? _____
- 4. How do you describe the boy? _____
- 5. Can you describe the balloons? _____

What Is It

Color, shape, and size are words that use to describe people and objects. We call it <u>Describing words</u>. Example:

- She has a long black hair.
- The ball is **big** and **round**.



• The envelop is **yellow** and **rectangle**.






What's More

Activity 1: Color Me

Directions: If you are a boy, color the boy's cloth blue.

If you are a girl, color the girl's cloth red.



Activity 2:

Directions: Connect the word that descibes the picture.

1. brown



2. round ●



3. red ●



4. long ●




5. fat •



Activity 3:

Directions: Box the picture that describes the word.

1. triangle



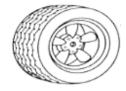




2. square









3. fat











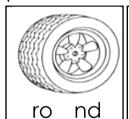
What I Have Learned

_ are words that used to describe people and objects.

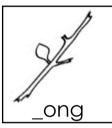


What I Can Do

Directions: Fill in the missing letter/s that describes the picture.













Assessment

Directions: Read each sentence carefully. Encircle the letter of the correct answer.

1. Which among the pictures show fat?









2. What is the shape of the









D.

3. What word best describes this picture?

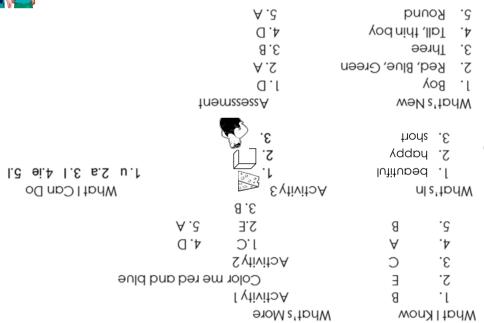


- A. Yellow and triangle
- C. Yellow and round
- B. Yellow and square
- D. Yellow and rectangle

- 4. Look at the picture and describe the girl's hair.
 - A. short and black
 - B. short and curly
 - C. long and curly
 - D. long and black
- 5. How do you describe a person?
 - A. Through color and size.
 - B. Through color and distance.
 - C. Through weight and length.
 - D. Through weight and distance.



Answer Key



References:

Fortez, Aurora., Balajadia, Justin., De Jesus, Amber., Reyes, Adelaida., Carmen.2010. English Expressway Grade 1 Reading and Language. SD Publication Inc.

Estuye, Lea,. Bautista, Lea,. Romano, Ivy,. Pamintuan, Rose Ann,. 2019. English Grade 1 Activity sheet

DEVELOPMENT TEAM

Writer: Louriben H. Anino CP#0935 124 3398

Co-writer: Ellen E. Sarate

Language Editor: Proof Reader:

Illustrators: Juliana O. Diaz

Layout Artist: Glen Mark B. Zamora

Management Team:

Julieto H. Fernandez, Ed. D., CESO VI

SDS-Isabela City

Maria Laarni T. Villanueva, Ed. D., CESE

ASDS-Isabela City

Henry R. Tura, CID Chief

Elsa A. Usman, LR Supervisor

Helen De Leon, EPS-English, Module Coordinator