




Republic of the Philippines

## Department of Education

Regional Office IX, Zamboanga Peninsula







# **Mathematics**

Quarter 3 Module 6
Demonstrating 2 and 3 Dimensional Figures



Name of Learner: _	TALUSAN
Grade & Section: _	
Name of School:	

#### What I Need to Know

In this lesson, you will learn on how to draw the four basic shapes (circle, square, rectangle and triangle) and construct three dimensional objects (solid) using manipulative materials. This will help you in facing real life situations in the future.

### Lesson

1

### **Demonstrating 2 and 3 Dimensional Figures**

### **Learning Competencies:**

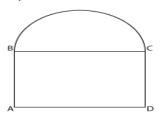
- 1.Draws the four basic shapes (M1GE-IIIf-3).
- 2. Constructs three dimensional objects (solid) using manipulative materials. ((M1GE-IIIf-4)

#### What I know

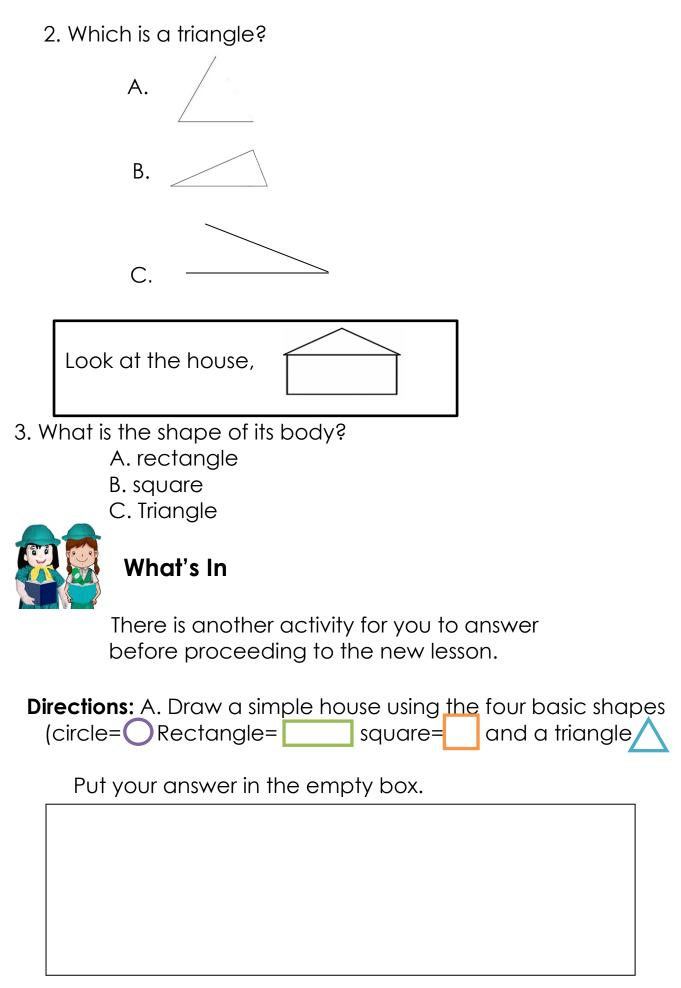
Try the following activity to test your ability.

**Directions:** Answer the following questions. Encircle the letter of the best answer.

The figure shown is made from two shapes. One of the shapes is a half-circle.



- What is the other shape?
  - A. Rectangle
  - B. Square
  - C. Triangle





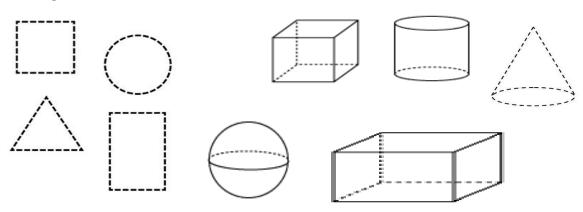
I have here different pictures in columns. The first column shows 2-dimentional objects (flat objects) which have basic shapes like circle, rectangle, square and triangle. The second column shows 3-dimensional shapes like Cube, Rectangular Prism, Sphere, Cone and Cylinder. Answer the questions about them below.

Prism, Sphere, Cone and Cylind them below.	der. Answer the qu	estions about
Column A	Column B	
	$\bigcirc$	
30 1 2 1 2 2 2 2 2 2 2 2 2 2 2 2 2 2 2 2	•	
(Look at the first column to answer 1-4 questions then the second column for the next.)		
Questions:		ne nexi.j
<ol> <li>Which object shows</li> </ol>	s a circle?	
2. Which object shows	s a rectangle?	
3. Which object shows	s a square?	
4. What about the object that has the shape of triangle?		
5. What object represents the cube?		
6. What object shows Prism?	a shape of a Recto	angular
7. What object shows	a sphere?	
8. What about a cone		
9. What about a cylin	der?	
10. Can you site anoth	ner object with thei	ir own
shape?		



The four basic shapes with 2- dimensions are circle, rectangle, square and triangle. The 3-dimensional shapes are cube, rectangular prism, sphere, cone and cylinder. You can draw objects using these four basic shapes or 2-dimensional shapes and construct objects like tower or building using 3-dimensional shapes. One way of practicing how to draw is by tracing objects.

Now, try to trace the four basic shapes or the 2-dimensional shapes like circle, rectangle, square and triangle by using your pencil. Do the same with 3-dimensional shapes (solid) like cube, rectangular prism, sphere, cone and cylinder.



### What's More

You are going to explore on your own.

**Activity 1:** Draw a robot using the four basic shapes like circle, rectangle, square and triangle. Draw it inside the box.



### What I Have Learned

- \*The four basic shapes with 2- dimensions are <u>circle</u>, <u>rectangle</u>, <u>square and triangle</u>.
- \* The 3-dimensional shapes are <u>cube</u>, <u>rectangular</u> <u>prism</u>, <u>sphere</u>, <u>cone and cylinder</u>.

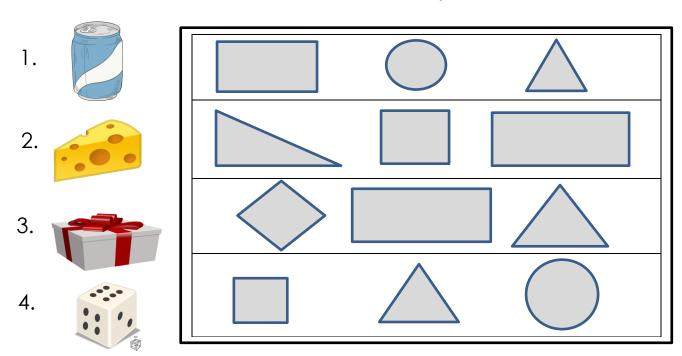
You can draw objects using these four basic shapes or 2-dimensional shapes and construct objects like tower or building using 3-dimensional shapes. One way of practicing how to draw is by tracing objects.



#### What I Can Do

Try to test yourself about the lesson learned by answering the following activity:

**A. Directions:** Encircle the shape which describes the first shown object.

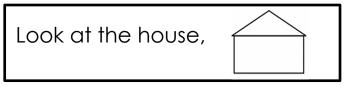




**Directions:** Answer the following questions. Encircle the letter of the best answer.



- 1. What is the shape of the flag?
  - A. circle
  - B. rectangle
  - C. square
- 2. How many sides a triangle has?
  - A. one
  - B. two
  - C. three



- 3. What is the shape of its roof?
  - A. rectangle
  - B. square
  - C. Triangle

#### **References**

K-12 Most Essential Learning Competencies (MELC) with Corresponding CG Codes pp. 199

Mathematics 1 (Kagamitan ng Mag-aaral) Sinugbuanong Binisaya pp. 202-208

https://www.helpteaching.com/questions/Basic ShapesGrade 1

https://github.com/googlefonts/noto-emoji
https://openclipart.org/

#### **Development Team**

Writer: **EMALYN P. JANGAD** 

Editors/QA: Crislyn M. Makasiar

Romar P. Navarro Jennifer F. Gadian Lea M. Indayo

Reviewer: **Gina I. Lihao** 

**EPS-Mathematics** 

Illustrator:

Layout Artist:

Management Team:

**Evelyn F. Importante** OIC- CID Chief EPS

**Dr. Aurelio A. Santisas, CESE**OIC- Assistant SDS

**Dr. Jenealyn A. Aleman, CESO VI**OIC- Schools Division Superintendent