




Republic of the Philippines

# Department of Education

Regional Office IX, Zamboanga Peninsula







# **Mathematics**

Quarter 3 - Module 4: Whole Region or Set Given its 1/2 and or 1/4



Name	of L	earn	er:
------	------	------	-----

**Grade & Section:** 

Name of School:

### **Module 4**

# Visualizing and Drawing One-Half or One-Fourth of a Whole or a Set



# **What I Need to Know**

The Module contains only one lesson:

LESSON 4: Visualizes and Draws the Whole Region or Set Given its ½ and or ¼

After going through this module, you are expected to:

- 1. visualizes one-half or one-fourth of a whole
- 2. draws the whole given one-half or one-fourth of it
- 3. appreciates the importance of giving and sharing



### What I Know

Find out how much you already know about the lesson. Just be yourself.

Directions: Encircle the letter of the correct answer.

1. What fractional part is shaded in the figure?



A.  $\frac{1}{2}$ 

B. 1/3

C. 1/4

2. Which figure shows 1/4 of a whole?



В.

C.

Mother bought a cake for you and your brother.

3. Which picture below shows equal sharing of cake?



B. ellenfablan

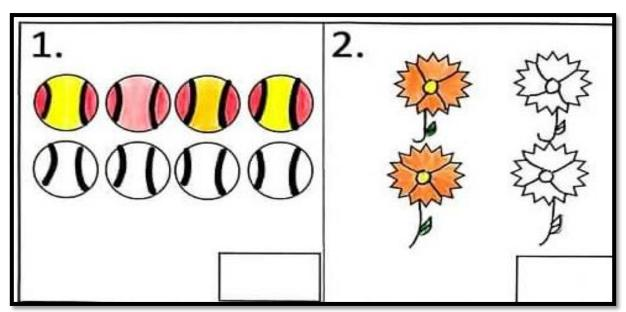




Activity 1: Write me Up!

Directions: Write down the fraction that shows what part of each

set is colored.





## What's New

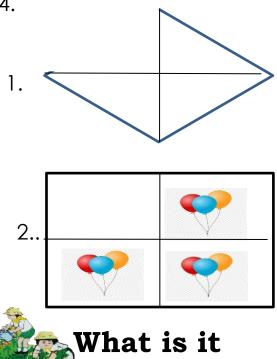
Alright then! I think it would be more fun and interesting if we will have a try out. So I prepared something for you to practice your skills.

A. Activity 2.1: Draw Me

Directions: Draw the half of the given set.

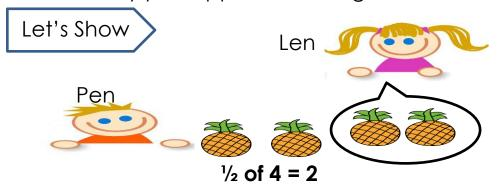
#### Activity 2.2: Complete Me

Direction: Draw the missing part to complete the picture that shows 1/4.



I bet you are more than ready! Today, let me share to you a short problem to visualize and draw the whole region or set given its  $\frac{1}{2}$  and or  $\frac{1}{4}$ .

A. Pen and Len are siblings. One day their mother gave Pen 4 pineapples and told her to give half of the pineapples to Len. How many pineapples did Pen give to Len?



Pen gave 2 pineapples to Len.

If you have a slice or half of a thing would you give diligently and honestly? Why?

Valuing: Have you learned something from the problem?

Can you be like them? If you have something, learn to share it with others.



### What's More

Now it's time for you to practice on your own. And if you think your missing something, just turn back the pages and have a review.

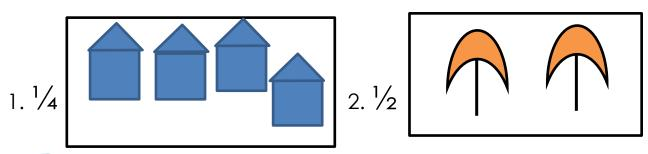
Activity 3.1: Answer Me

Directions: Look at the pictures. Put if the picture shows ½ and If it shows ¼.



Activity 3.2: Ring me.

Directions: Draw a ring to match the given fraction.





# **What I Have Learned**

Whoa! Let us see how much you have learned with our topic today. I know you can do it better this time!

Activity 4: Cut and Paste

**Directions:** Xerox this page then cut and paste to match. Note: If xerox copier not available you just draw it.

1.

1/4 of 16
ribbons



2.

½ of 14 ribbons

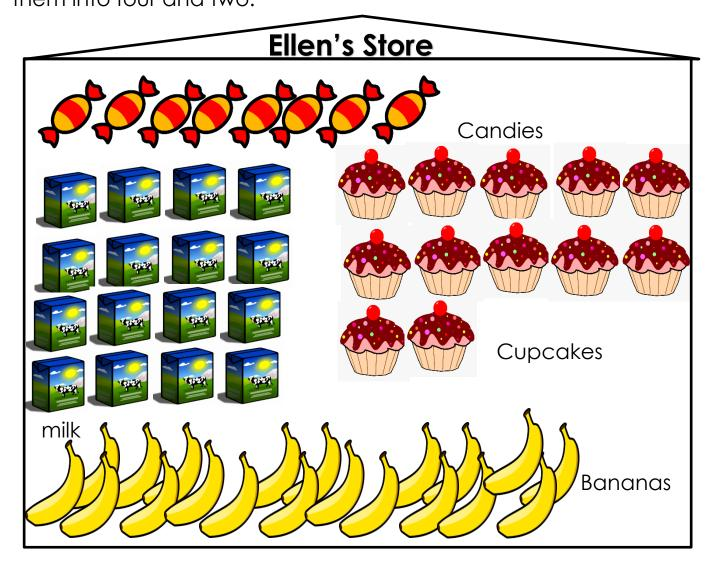


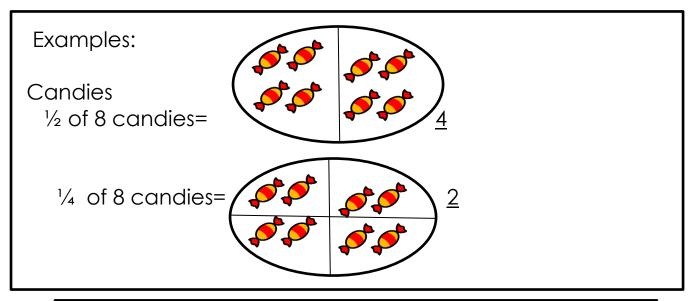


# What I Can Do

Activity 5: Snack time.

Directions: Study the picture. Look at the store. Draw and separate them into four and two.





1. Milk


2. Cupcakes



## **Assessment**

Directions: Read the questions carefully. Write the letter of the correct answer on the space provided before the number.

\_\_\_\_\_1. What fraction does a picture show?



A. ½

B. 1/4

C. 1/5

Emmylou had 12 mangoes. She gave ¼ of the mangoes to Pedro.

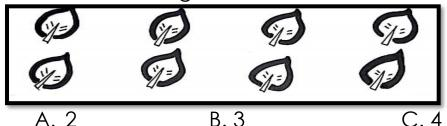
\_2. How many mangoes did Pedro receive?

A. 3

B. 4

C. 5

 $_{ extstyle 3}$ . What is  $\frac{1}{2}$  of the given set?



#### References

Gayda, Virgie. 2003, Lesson Guides in Mathematics Grade 1.

Ateneo de Manila University, Manila

https://clipartstation.com/atisclipart-12/

http://www.clker.com/clipartbanana-5.html

https://www.kindpng.com/img v/xxmix cupcake-free-to-useclip-

art-cup-cake/

https://webstockreview.net/explore/milk-clipart-in-box/?no1

https://www.publicdomainpictures.net/en/view

https://www.pinclipart.com/pindetail/iTThhwR download-balloons-clipart-png-photo-balloons-cliparthttps://www.pinterest.ph/pin/516717757222566443

**Development Team** 

Writer: Ellen Grace S. Fabian

Editors/QA: Crislyn M. Makasiar

Romar P. Navarro Jennifer F. Gadian Lea M. Indayo

Reviewer: Gina I. Lihao

**EPS-Mathematics** 

Illustrator: Layout Artist:

Management Team:

**Evelyn F. Importante** OIC- CID Chief EPS

**Dr. Aurelio A. Santisas, CESE**OIC- Assistant SDS

**Dr. Jenealyn A. Aleman, CESO VI**OIC- Schools Division Superintendent