




Republic of the Philippines

Department of Education

Regional Office IX, Zamboanga Peninsula



3



English

Quarter 4 - Module 2:

Adverbs of Manner



N	ame	of I	ea	rn	er.
	allic	OI I	LCU		 .

Grade & Section:

Name of School:



What I Need to Know

Welcome to another lesson in English 3. This module aims to target this objective:

• Learning Competency

Recognize adverbs of manner **MELC Code - (EN3G-IIa-b-3.4)**

What I Know

Directions: Study the picture and encircle the word that describes in each sentence.



1. The baby cries loudly.




2. He walks slowly.



3. The motorcycle sounds noisily.

🏿 What's In

Directions: Choose a word from the box that best describes the pictures and write it on the space provided in each number.





As you read this story, you will learn some lessons/manners about the way something is done.



My Pet Dog

Written by: Percy Jane T. Pellotas

I have a pet dog. Its name is Ninya. Ninya has brown fur, long drooping ears, short legs, and long tail. She is very playful. She wags her tail <u>happily</u> when I come home from school. She <u>gently</u> pulls my skirt when she wants to play. She barks <u>loudly</u> whenever I stop playing with her. She hops and rolls that gives joy to all. She really is a playful dog.

Comprehension Questions:

- 1. What can you say about my pet dog?
- 2. What does she do when I come home from school? How does she wag her tail?
- 3. How does she pull my skirts when she wants to play with me?
- 4. What does she do when I stop playing with her? How does she bark?



What is it?

Adverbs of manner tell us the way something is done, how the action is carried out and how things happened. It answers the question how. We usually form adverbs of manner **by adding** –**ly** to the adjective:

Example: smart-smartly careful-carefully

If the adjective ends in ${f e}$, take off the ${f e}$ and change into ${f y}$

Example:

gentle- gently simple-simply reasonable-reasonably

If the adjective ends in -y, we usually change the -y to -I and add Iy

Example:

angry-angrily

noisy-noisily

busy- busily

If the adjective ends in -ic, we add -ally

Example:

dramatic-dramatically tragic-tragically



What's More

Activity 1

Directions: Box the adverb of manner in each sentence.



1. The little girl acts naughtily.




2. Jane always answers her test carefully.



3. Celia slowly folds her silk blouse.

Activity 2

Directions: Underline the correct adverb of manner that best describe the picture.



- 1. Since his feet are swelling, the old man crosses the street____(slowly, fastly).
- 2. The teacher does her work ____.(neatly, carelessly).
- 3. Mrs. Robles submits her work well. She checks her test papers _____. (carefully, quickly).



Activity 3

Directions: Encircle the adverb of manner in each sentence.



1. Mila is badly injured.

2. Sylvia sings the carols merrily.





3. The baby crawls slowly.



What I Have Learned

Directions: Complete the sentence by changing the word inside the parenthesis to form adverb of manner.

- 1. The boy speaks (harsh) _____.
- 2. The girl dances (graceful) _____.

3.	Raymond listens (attentive)	•
4.	Karen greeted the guard (polite)	•
5.	Rodel works (careful)	

4

Wh	nat I Can Do				
Directions: Draw a smiling face (**) if the sentence shows correct adverb of manner and sad face (**) if it is NOT.					
2 A	ssessment				
Directions: Rea	d and encircle the letter of the correct answer.				
1. picture? A. lovingly B. impolitely	Which adverb of manner best describes the C. hatedly D. heavily				
•	quickly. What is the adverb of manner in the				
sentence? A. The B. ran	C. quickly D. boy				
3.Which of the A. eat B. gratefully	following is an adverb of manner? C. hand D. sleep				
_	v score in the test. Ana told her mother. C. naughtily D. cheerfully				

the

5. Which of the following is correct about adverbs of manner?

- A. are action words
- B. are words having the same sound
- C. are words with the same meaning
- D. tells us the way something is done.

Key Answer

What I Know 1.loudly 3.noisily 2.slowly	what I can do 1.0 3.
What's In 1.sparkin gly 3.gracef ully 2.brightly	Assessm ent 1.a 2.c 3.b 4.a 5.d
What's more Activity 1 1.naughtil y 3.slowly 2.carefully	Activity 3 1.harshly 3.attentively 2.gracefully 4.politely 5.carefully
Activity 2 1.slowly 3.careful ly 2.neatly	

References

Grade 3 Teachers Guide and Learners Materials

Development Team

Writers: **Percy Jane T. Pellotas**

Sumagdang Elementary School

Isabela City Basilan

Co-Writer: Balbina C. Tahil Sumagdang Elementary School

Editors/QA: Reviewer:

Illustrator: Mercedita Q. Cabangon
Layout Artist: Mercedita Q. Cabangon

Sumagdang Elementary School

Isabela City Basilan

Management Team:

Julieto H. Fernandez, Ed.D., CESO VI Schools Division Superintendent

Maria laarni T.Villanueva, Ed.D., CESE

AssistantSchools division Superintendent

Henry R.Tura, CID Chief

Elsa a.usman,LR Supervisor

Helen De Leon, Eps-English, Module Coordinator