



Republic of the Philippines

Department of Education

Regional Office IX, Zamboanga Peninsula





English Quarter 4 - Module 7

Words with Different Medial Vowels



Name	of I	Lear	ner:
	•		

Grade & Section:

Name of School:



What I Need to Know

Welcome to the first lesson of the fourth quarter in English 2.

Today we are about to learn differentiate words with different medial vowels (e.g.: cap-cop-cup; fan-fin-fun)

Learning Competency

Differentiate words with different medial vowels (e.g.: cap-cop-cup;fan-fin-fun) (UNCODED)

What I Know


Direction: Color the picture. Use the correct preposition of the sentence. (between, inside, in, on, under)



1. Ana is _____ the tree.



The ball is _____ the table.




3. The tomatoes are _____ the basket.



Look at the first picture and the first word.

You can make a new word by changing the middle



This time you read a short story about a boy named Tan who love to play in the sun with his cap.

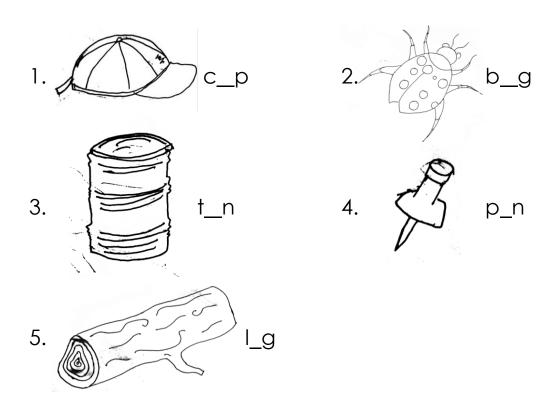
Tan's Cap

By:Felipa A.Bernardo

Tan is a big boy. He always have fun. He wears his cap. He get the bug and put it on the log. He saw the pin and put it inside the tin.

Here are the pictures below. Can you name each picture?

Supply the missing medial vowel to form the correct name of each picture.




Can you form a new word by changing the different medial vowels?

What is it

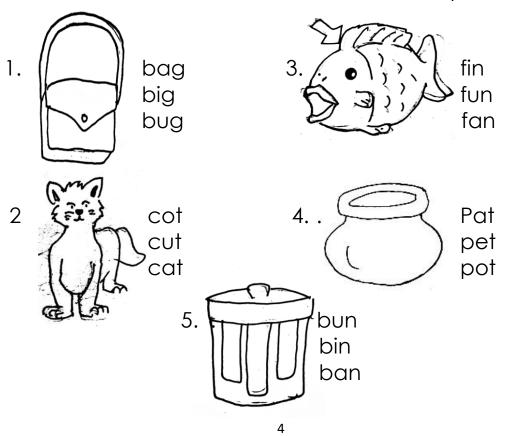
These are the set of words that have different medial vowels. We are reading words everyday.

There is a need to know that there are words with different medial vowels. Can you differentiate each word with different medial vowels?



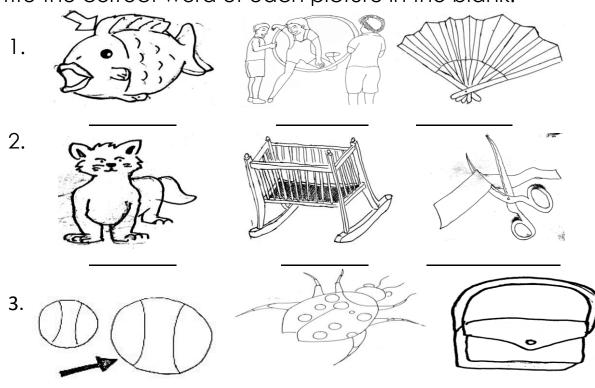
What's More

Direction: Encircle the correct name of the picture.



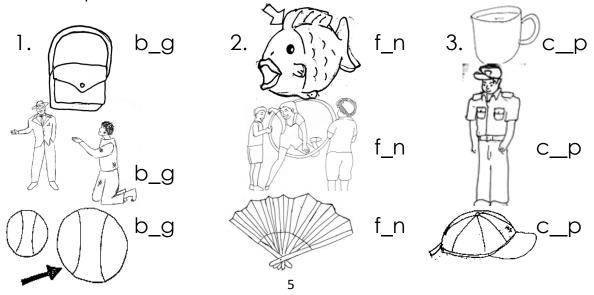


Write the correct word of each picture in the blank.



What I Can Do

Direction: Supply the medial vowels to form a word for each picture.





Assessment

Direction: Write the correct word with the medial vowel.











2.





5.







3.









Answer key

Answer key:				
What I Know		What's In	What's new	
1. under		1.tip	A.	
2. on		2. bun	 The bug is in the log. 	
3. in		3. fin	2. Tan put the pin inside the tin.	
		4. hut	He play the pin and put it	
		5. dig	inside the tin.	
			В.	
			1. cap	
			2. bug	
			3. tin	
			4. pin	
			5. log	
What's More	What I have Learned	What I Can Do	Assessment	
1. bug	1. Fin, fun, fan	1. a, e, i	1. fan, fin, fun	
2. cat	2.cat, cot, cut	2. i, u, a	2. cop, cup, cap	
3. fin	3. big, bug, bag	3. u, o, a	3. ball, bag, bug	
4. pot			4. cat, cot, cut	
5 bin			5. hut, hot, hat	

References

Let's Begin Reading in English 2

Learner's Material pp. 115-116, 119-120, 219-220

First Edition, 2013

Published by: Department of Education

Authors: Felicitas E. Pado, et.al

Development Team

Writer: Felipa A. Bernardo

Busay Elementary School

Isabela North District, Isabela City

Editors/QA: Myrna M. Sarapuddin

PSDS, Isabela North 1

Reviewer: Helen D.R. De Leon

EPS in English, Secondary

Illustrator: Jedfrol Klent B. Saavedra

Layout Artist: Javier A. Ladja

Management Team: Julieto H. Fernandez, OIC, ASDS

Maria Laarni T. Villanueva, OIC, ASDS Eduardo G. Gulang, SGOD Chief

Henry Tura, CID Chief

Elsa A. Usman, EPS, ADM Module Coordinator Helen D.R. De Leon, Secondary EPS English