




Republic of the Philippines **Department of Education** Regional Office IX, Zamboanga Peninsula







English Quarter 2 - Module 1:

Parts of a Book

Name of Learner: Grade & Section: Name of School:



What I Need to Know

Welcome to the first lesson of the second quarter in English 2. Today we are about to learn a lesson on recognizing parts of the book. Knowing the parts of the book will help you understand the importance and uses of it as you go through different grade levels. You will learn so much in this lesson because the concepts are very easy and concrete examples are given. With this interactive and fun filled activities you will definitely enjoy and learn a lot.

In this module, the following targets are to be attained:

Content Standard

The learner demonstrates understanding on the concepts about print

Performance Standard

The learner correctly identifies book parts and follows reading conventions

• Learning Competency

Recognize the common terms in English relating to part of book (e.g. cover, title page, etc.) book orientation MELC Code - (EN2BPK-Ib-c-4)



What's In

You will answer an activity. I am quite sure that you can do your best on this!

All you need to do is to identify the proper ways of handling books. You just need to put a (\checkmark) mark on each blank if the sentence refers to proper handling of books. Let's see how good you are at it.

Statements	Always	Sometimes	Never
1. I cover my books with plastic or protective papers.			

2. When I open my book, I lay it on its back and open the pages at a time.	
3. When I read books, I make sure that my hands are clean.	
4. I fold the pages of the book.	
5. I store my book at dry and clean place.	



What's New

Good job for answering the activity above. This time, you will read a short story about a girl named Bonnie who loves to read books. While reading the story you will find out what are the important parts of the book she used to look at.

As you read this short story you will start learning to identify the different parts of the book.

<u>Bonnie's Book</u>

Written by: Angela L. Inding

Bonnie is a Grade Two pupil. She loves to read books. Her hobby is collecting books. Her first book is given by her aunt. The **title** of it is "The Little Girl in the Basket". It is her favorite book. Its **cover** is brown with a creative illustration on it.

Bonnie's second book is a blue one. Her cousin gave it to her. Its **body** has thick pages. Its title is "Cooking My Favorite Food". Bonnie just look at the different recipes at the **table of contents** to know what are the easiest recipes to be cooked for her mom and dad.

Bonnie learns fast because of her habit of reading books. She is such a smart girl. Comprehension Questions:

1. Who is the girl in the story?

2. What is Bonnie's favorite stuff?

3. What is her first book all about?

4. What is her second book all about?

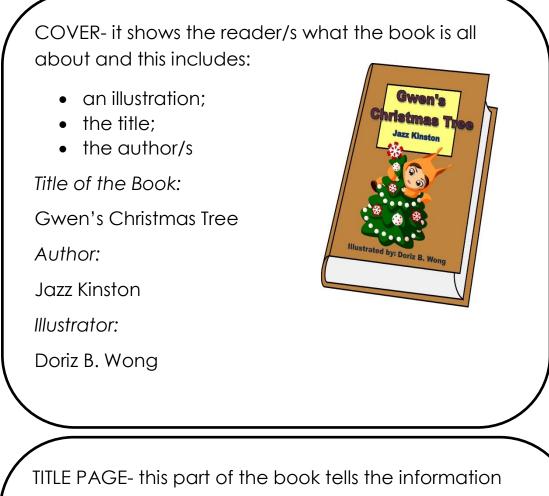
5. What do you think Bonnie feel about having those books?



These are the words taken from the story. Read the words.

title	cover	
table of contents	body	

These words are parts of the books that we need to identify. We are using books everyday in our school or at home. There is a need to know these parts because books are important references as a learner.




TITLE PAGE- this part of the book tells the information that is written on the cover. This gives the reader/s the following:

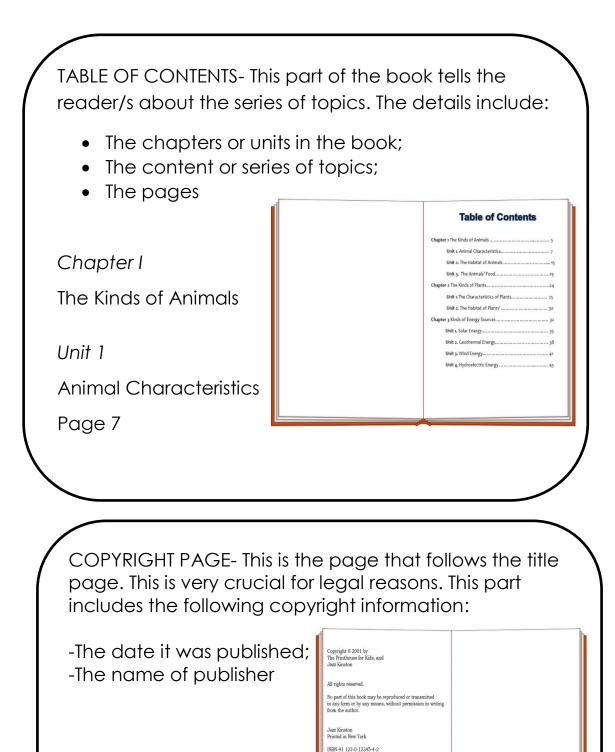
- The title,
- The author/s,
- The publisher and;
- The publisher's location
- Publisher:

The Printhouse for Kids

Publisher's Location:

New York






Date Published: 2001

Published by:

The Printhouse for Kids and

Jazz Kinston

BODY- This part of the book shows the text that contains all the topics and information. This is the part where the reader/s will get the idea of the printed content.



GLOSSARY- This is the part of the book where difficult words were alphabetically written and given definitions to help the reader understand the information read.

	Glossary
	A
	abrupt
	(adjective)
	a sudden and unexpected move
	в
	brunch
	(noun)
	a meal that is eaten combining the
	breakfast and lunch
	G
	gruesome
	(adjective)
	disgusting; horrible
	м
	mind-blowing
	(adjective)
	very difficult to understand
L	



Directions: Identify the parts of the book based on the given pictures. Select the answers from the box. Write your answers on each blank.





Directions: Fill in the blanks with the words from the box to complete the sentences.

title page	cover	body	glossary
table of contents		copyright page	


- 1. The ______ shows the text that contains all the topics and information in which reader/s will get the idea of the printed content.
- 2. The ______ is a list of words written alphabetically which were given definitions to help the reader understand the information read.
- 3. The ______ tells the reader/s about the series of topics with its chapters and pages.
- 4. The ______ follows the title page that includes the copyright information. This part is very crucial for legal reasons.
- 5. The ______ shows the reader/s what the book is all about and include picture or illustration, the title of the book and the author/s.



What I Can Do

Activity 1

Directions: Identify the following parts of the book from the given example. Write your answers on the blank.



- 1. Title: _____
- 2. Author: _____
- 3. Illustrator: _____
- 4. Publisher: _____
- 5. Year Published: _____

Activity 2

Directions: Identify the parts of the book. Analyze and answer the questions that follow.

Title Page
MY COUNTRY, THE PHILIPPINES by: Angela L. Inding
by. Angela L. maing

Table of Contents
Chapter 1- Provinces of the Philippines 1
Luzon 4
Visayas
Mindanao9
Chapter 2 – The Tourist Spots of the Philippines13
Chapter 3 – The Philippine Culture15

Glossary

tourist (noun)- a person who is travelling or visiting a place for pleasure.

culture (noun) – way of life; the customs and beliefs, art, way of life and social organization of a particular country or group.

- 1. What is the title of the book?
- How many chapters are in the book? _____
- 3. Where can we find the meaning of the word *culture*?
- 4. On which page does Chapter 3 begin? ____
- 5. On which chapter can we find facts about tourist spots?



Directions: Identify the parts of the book. Write the letter of the correct answer.

1. What part of the book can a reader see the list of chapters with its pages?

a. body b. table of contents c. glossary

- 2. What do you call the part of the book where you find the author, the illustrator and the publisher? a. copyright page b. body c. title page
- 3. Which part of the book are you going to use when you want to look for the meaning of the difficult words?
 a. body
 b. glossary
 c. title page
- 4. What do you call the thickest part of the book where you can find and read the whole story and all information?
 a. glossary
 b. body
 c. table of contents

5. What do you call the part of the book that contains the title, the name of the author/s with the illustration that tells a reader of what the book is all about?

a. cover b. body c. copyright page

References

https://creazilla.com/nodes/26345-book-clipart https://creazilla.com/nodes/35551-book-clipart https://creazilla.com/nodes/29607-open-book-clipart https://creazilla.com/nodes/77979-open-bible-clipart https://pixabay.com/photos/vintage-paper-retro-antique-2721099/ https://creazilla.com/nodes/77984-open-diary-clipart https://pixabay.com/illustrations/books-leather-open-decorative-5102694/ https://creazilla.com/nodes/34846-red-hardcover-book-clipart https://creazilla.com/nodes/25564-kids-with-school-supplies-clipart https://creazilla.com/nodes/27089-green-house-fly-clipart Date Retrieved: November 07, 2020 https://www.slideshare.net/mobile/emaness4/parts-of-a-book Date Retrieved: August 17, 2020 – 1:00 pm

Development Team			
Writer:	Angela L. Inding		
	Bag-ong Borbon Primary School		
	Buug, Zamboanga Sibugay		
Editors/QA	A:Cheryl B. Velasco		
	Mardie A. Acotanza		
	Division English Coordinator, P-IV		
Reviewer:	Evelyn F. Importante		
	OIC-CID Chief EPS		
Illustrator:			
Layout Arti	st:		
Manageme	nt Team:		
	Jerry C. Bokingkito		
OIC-Assistant Schools Division Superintendent			
Raymond M. Salvador			
	OIC-Assistant Schools Division Superintendent		
	Dr. Jeanelyn A. Aleman, CESE		
	OIC-Schools Division Superintendent		

Trees

by Joyce Kilmer

I think that I shall never see a poem lovely as a tree.

A tree whose hungry mouth is prest Against the earth's sweet flowing breast;

A tree that looks at God all day, And lifts her leafy arms to pray;

A tree that may in summer wear a nest of robins in her hair; Upon whose bosom snow has lain; Who intimately lives with rain.

> Poems are made by fools like me, But only God can make a tree.