Government Property NOT FOR SALE

English

Quarter 1 - Module 15:

Week 5: Oral Directions



Department of Education • Republic of the Philippines

English – Grade 4 Alternative Delivery Mode Quarter 1 - Module 15: Oral Directions First Edition, 2020

Republic Act 8293, section 176 states that: No copyright shall subsist in any work of the Government of the Philippines. However, prior approval of the government agency or office wherein the work is created shall be necessary for exploitation of such work for profit. Such agency or office may, among other things, impose as a condition the payment of royalties.

Borrowed materials (i.e., stories, songs, poems, pictures, photos, brand names, trademarks, etc.) included in this book are owned by their respective copyright holders. Every effort has been exerted to locate and seek permission to use these materials from their respective copyright owners. The publisher and authors do not represent nor claim ownership over them.

Published by the Department of Education – Division of Valencia City

Schools Division Superintendent: Rebonfamil R. Baguio

Development Team of the Module

Authors: Jules John F. Lapitan

Ligaya T. Pasi Novelyn P. Salvan Cindy Z. Tadeo

Editor: John Wronel O. Esto

Reviewers: Ernesto B. Facun, Jr.

Maria Lourdes L. Ruba Edezar C. Tagadiad

Illustrator: Karen Ivy D. Villegas

Layout Artist: John Rimmon I. Taquiso

Management Team:

Chairperson: Rebonfamil R. Baguio

Schools Division Superintendent

Co-Chairperson: Eugene I. Macahis, Jr.

Asst. Schools Division Superintendent

Members: Jayvy C. Vegafria, CID Chief ES

Wilfredo P. Miasco, Jr., EPS – English Analisa C. Unabia, EPS – LRMS Joan Sirica V. Camposo, Librarian II

Israel C. Adrigado, PDO II

Printed in the Philippines by:

Department of Education - Division of Valencia City

Office Address: Lapu-lapu Street, Poblacion, Valencia City 8709

Telefax: (088) 828-4615 Website: deped-valencia.org

English

Quarter 1 - Module 15:

Week 5: Oral Directions

This instructional material was collaboratively developed and reviewed by educators from public schools. We encourage teachers and other education stakeholders to email their feedback, comments, and recommendations to the Department of Education at region 10@deped.gov.ph.

We value your feedback and recommendations.



What This Module is About

Hello, learner!

It's time to learn new insights with the help of this module. This module is especially made for you.

This material is self- instructional. The activities are designed for you to work independently at the convenience of your homes.

With this module you will learn about oral directions.

Have an enjoyable learning experience!



After finishing this module, you are expected to:

1. Give directions orally

How to Learn from this Module

For you to achieve the objectives cited above, you are to do the following:

- · Read the lessons carefully.
- Follow the directions and/or instructions in the activities and exercises diligently.
- · Answer all the given tests and exercises.

Icons of this Module

	What I Need to Know	This part contains learning objectives that are set for you to learn as you go along the module.
	What I Know	This is an assessment as to your level of knowledge to the subject matter at hand, meant specifically to gauge prior related knowledge.
A STATE OF THE STA	What's In	This part connects previous lessons with that of what you are going to learn.
	What's New	An introduction of the new lesson through various activities, before it will be presented to you.
	What is It	These are discussions of the activities as a way to deepen your discovery and understanding of the concept.
	What's More	These are follow-up activities that are intended for you to practice further in order to master the competencies.
	What I Have Learned	Activities designed to process what you have learned from the lesson
	What I Can Do	These are tasks designed to showcase your skills and knowledge gained, and applied into real-life concerns and situations.
	Post Assessment	This assessment evaluates your level of mastery in achieving the learning objectives.
00	More Activities	These are additional activities designed to increase the level of your skills and knowledge.



Read the story below.

Lola Itang's Halo halo

Lola Itang has the best haluhalo. She mixes all sorts of nice things in her glasses of haluhalo. She puts slices of nata de coco, spoonfuls of ube jam, and slices of leche flan. Then she adds a half cup of milk and shaved ice. The haluhalo looks delightful with its swirl of colors.

Source: English 4, LM p.43

Recall how Lola Itang prepared the Halo halo. Arrange the steps in preparing the halo halo.

1.	2.
Pour the milk. Add a spoonful of ube and a	Mix everything using a long spoon.
slice of leche flan.	Tong opcom.
3.	4.
Fill half of the tall glass with the following sweets: beans, banana, nata de coco, gulaman, and jackfruit.	Add sugar, and then fill the remaining half of the glass with shaved ice.

Lesson

15

Oral Directions

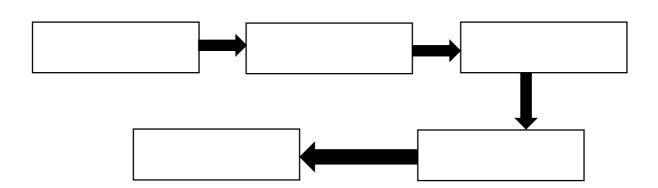
Direction gives us information on how to do certain things. You are given exercises and activities that are carefully chosen to motivate your interest in learning on how to follow oral directions.



What's In

Use the graphic organizer to sequence the following sentences according to the correct order of the events.

- Walk towards the pedestrian lane.
- Cross to the pedestrian lane carefully.
- Look to the left and right.
- Wait for the green signal
- Stop at the end point of the lane.





Look at the picture. Which of the events happened first? What happened second? What happened last?

<u>A</u>	В
С	D
A	B
C	D




Think!

Directions give us information. They are given in different ways. There are non-step, two- step, and three-to-four directions. Examples:
One-step Direction
Get the book on the table.
Two-step Directions
Get the book and give it to Ana.
Three-to-four Directions
First, get the book on the table
Then, open it to page 50.
Lastly, read the story silently.



Arrange the pictures of the events as they happened in the story.





Read the paragraph. Underline the words that give directions.

Lola Itang is busy in the kitchen. She is busy preparing Jackie's favorite treats. She has just finished baking the rice cakes. Lola Itang's rice cakes have a sprinkling of coconut shreds. They have slices of cheese on them. Then, she cooked a pot of champorado. While cooking champorado, she took out from the oven the ensaymada that she also baked. She spread a teaspoon of butter and a spoonful of sugar on the ensaymada.

Lola Itang has the best halo halo. She mixes all sorts of nice things in her glasses of halo halo. She puts slices of nata de coco, spoonfuls of ube jam, and slices of leche flan. Then she adds a half cup of milk and shaved ice. The halo halo looks delightful with its swirl of colors.

Source: English 4, LM G4 p.43



What I Can Do

Here are the steps in preparing calamansi juice. Write them in paragraph form.

- 1. Cut crosswise three pieces of calamansi.
- 2. Squeeze the sliced calamansi into a glass.
- 3. Add water and sugar to taste.
- 4. Stir gently.
- 5. Add ice to make a cool refreshing drink.

Steps in Preparing Calamansi Juice		
		_
		_
		_
		_
		_
		_



Post Assessment

Here are the steps in preparing Halo halo. Write them in paragraph form and use the proper connectives.

Pour the milk. Add a spoonful of ube and a slice of leche flan.	Mix everything using a long spoon.
Fill half of the tall glass with the following sweets: beans, banana, nata de coco, gulaman, and jackfruit.	Add sugar, and then fill the remaining half of the glass with shaved ice.

Steps in Preparing Halo halo



Retell the story by sequencing the events in the chain of events organizer.

The Bundle of Sticks

(Aesop)

An old man who was about to die called his sons to give them some parting advice. He ordered his servants to bring in a bundle of sticks, and he told his eldest son, "Break it."


The son strained and strained, but with all his efforts, he was unable to break the bundle. The other sons also tried, but no one of them was successful.

"Untie the sticks," said the father, "and each of you take a stick."

When they had done so, he called out to them:

"Now, break," and each stick was easily broken. "Do you see what I mean?" asked their father.

Source: English 4, LM p.53





4. lastly
3. then
λ. next
1. first
ti si tshW
4. She feels well from her sickness.
3. Her mother puts cold towel on her head.
2. Her mother prepares cold towel.
1. She ate haluhalo.
What's New
5. Cross the pedestrian lane carefully.
4. Wait for the green signal.
3. Look to the left and right.
2. Stop at the end point of the lane.
1. Walk towards the pedestrian lane.
ul s'ts\W
d. D
A.£
J. C
1.8
What I know

mean?" asked their father.
5. "Now, break," and each stick was easily broken. "Do you see what I
4. "Untie the sticks," said the father, "and each of you take a stick."
3. The other sons also tried, but no one of them was successful.
nuable to break the bundle.
son, "Break it." The son strained and strained, but with all his efforts, he was
2. He ordered his servants to bring in a bundle of sticks, and he told his eldest
parting advice.
1. An old man who was about to die called his sons to give them some
Additional Activities
woods Suci n Swan Swan Lana www (Lana was na na na na na na na na na
glass with shaved ice. Finally, mix everything using a long spoon.
nata de coco, gulaman, and jackfruit. Next, pour the milk. Add a spoonful of ube and a slice of leche flan. Add sugar, and then fill the remaining half of the
First, fill half of the tall glass with the following sweets: beans, banana,
20 20 24 4 20 20 4 21 20 20 20 20 20 20 20 20 20 20 20 20 20
finamssassA tso9
add ice to make a cool refreshing drink.
calamansi into a glass. Add water and sugar to taste. Then, stir gently. Lastly,
First, cut crosswise three pieces of calamansi. Next, squeeze the sliced
What I can do
5. She adds a half cup of milk and shaved ice.
flan.
4. She puts slices of nata de coco, spoonfuls of ube jam, and slices of leche
3. She mixes all sorts of nice things in her glasses of haluhalo.
ensaymada.
2. She spread a teaspoon of butter and a spoonful of sugar on the
1. She cooked a pot of champorado.
What I have learned

Reference:

- Balajadia J., et al (1999) Fun in English Language 4 JGM & S Corporation
- Ganchorre, V.S. P. & E. M. Santiago (2009) Developing My English Power (Revised Edition 2009) Books on Wheels Enterprises.
- Miranda, B. N. (2008) English For You and Me Textbook (Revised Edition, 2011) Book Wise Publishing House, Inc.
- Rabelas, Grace U., et. al. (2015). English Learner's Material.

 Department of Education Republic of the Philippines.

For inquiries and feedback, please write or call:

Department of Education – Division of Valencia City

Lapu - Lapu Street, Poblacion, Valencia City 8709

Telefax: (088) 828 - 4615