




## **English**

Quarter 1 - Module 3: **Differentiating Common Nouns** from Proper Nouns



CONFERMITE OR SALE

English - Grade 2 **Alternative Delivery Mode** Quarter 1 - Module 3: Differentiating common nouns from proper nouns First Edition, 2020

Republic Act 8293, section 176 states that: No copyright shall subsist in any work of the Government of the Philippines. However, prior approval of the government agency or office wherein the work is created shall be necessary for exploitation of such work for profit. Such agency or office may, among other things, impose as a condition the payment of rovalties.

Borrowed materials (i.e., songs, stories, poems, pictures, photos, brand names, trademarks, etc.) included in this module are owned by their respective copyright holders. Every effort has been exerted to locate and seek permission to use these materials from their respective copyright owners. The publisher and authors do not represent nor claim ownership over them.

Published by the Department of Education Secretary: Leonor Magtolis Briones Undersecretary: Diosdado M. San Antonio

#### **Development Team of the Module**

Writer: Jhoanne S. Manaloto Editor: Rodel D. Lintag Reviewers: Liezl D. De Jesus

Rodel D. Lintag

Graphic Artists: Arien Mark Q. Sunglao

Liezl D. De Jesus

Management Team: Nicolas T. Capulong PhD, CESO V

Librada M. Rubio PhD Ma. Editha R. Caparas EdD Nestor P. Nuesca EdD Ramil G. Ilustre PhD

Rodel D. Lintag

Printed in the Philippines by	

**Department of Education – Region III** 

Office Address:

Diosdado Macapagal Government Center Maimpis City of San Fernando (P) (045) 598-8580 to 89; (045) 402-7003 to 05 Telefax:

E-mail Address: region3@deped.gov.ph

# English

Quarter 1 – Module 3
Differentiating Common Nouns
from Proper Nouns



## **Introductory Message**

#### For the facilitator:

Welcome to the <u>English 2</u> Alternative Delivery Mode (ADM) Module on Differentiating Common Nouns from Proper Nouns!

This module was collaboratively designed, developed and reviewed by educators both from public and private institutions to assist you, the teacher or facilitator in helping the learners meet the standards set by the K to 12 Curriculum while overcoming their personal, social, and economic constraints in schooling.

This learning resource hopes to engage the learners into guided and independent learning activities at their own pace and time. Furthermore, this also aims to help learners acquire the needed 21st century skills while taking into consideration their needs and circumstances.

In addition to the material in the main text, you will also see this box in the body of the module:



#### Notes to the Teacher

This contains helpful tips or strategies that will help you in guiding the learners.

As a facilitator, you are expected to orient the learners on how to use this module. You also need to keep track of the learners' progress while allowing them to manage their own learning. Furthermore, you are expected to encourage and assist the learners as they do the tasks included in the module.

#### For the learner:

Welcome to the <u>English 2</u> Alternative Delivery Mode (ADM) Module on Differentiating Common Nouns from Proper Nouns!

This module was designed to provide you with fun and meaningful opportunities for guided and independent learning at your own pace and time. You will be enabled to process the contents of the learning resource while being an active learner.

This module has the following parts and corresponding icons:

6	What I Need to Know	This will give you an idea of the skills or competencies you are expected to learn in the module.
	What I Know	This part includes an activity that aims to check what you already know about the lesson to take. If you get all the answers correct (100%), you may decide to skip this module.
(2) o	What's In	This is a brief drill or review to help you link the current lesson with the previous one.
	What's New	In this portion, the new lesson will be introduced to you in various ways such as a story, a song, a poem, a problem opener, an activity or a situation.
2	What is It	This section provides a brief discussion of the lesson. This aims to help you discover and understand new concepts and skills.
BC	What's More	This comprises activities for independent practice to solidify your understanding and skills of the topic. You may check the answers to the exercises using the Answer Key at the end of the module.
	What I Have Learned	This includes questions or blank sentence/paragraph to be filled in to process what you learned from the lesson.

0000	What I Can Do	This section provides an activity which will help you transfer your new knowledge or skill into real life situations or concerns.
	Assessment	This is a task which aims to evaluate your level of mastery in achieving the learning competency.
O <sub>O</sub>	Additional Activities	In this portion, another activity will be given to you to enrich your knowledge or skill of the lesson learned.
Q <sub>1</sub>	Answer Key	This contains answers to all activities in the module.

At the end of this module you will also find:

#### References

This is a list of all sources used in developing this module.

The following are some reminders in using this module:

- Use the module with care. Do not put unnecessary mark/s on any part of the module. Use a separate sheet of paper in answering the exercises.
- 2. Don't forget to answer *What I Know* before moving on to the other activities included in the module.
- 3. Read the instruction carefully before doing each task.
- 4. Observe honesty and integrity in doing the tasks and checking your answers.
- 5. Finish the task at hand before proceeding to the next.
- 6. Return this module to your teacher/facilitator once you are through with it.

If you encounter any difficulty in answering the tasks in this module, do not hesitate to consult your teacher or facilitator. Always bear in mind that you are not alone.

We hope that through this material, you will experience meaningful learning and gain deep understanding of the relevant competencies. You can do it!



This module provides you with activities that will help you learn how to differentiate common nouns from proper nouns.


Activities in this module will also teach you to appreciate the things around you.

At the end of this module, you are expected to:

- 1. identify the noun/s; and
- 2. differentiate common nouns from proper nouns.



Look at the picture.
What do you see in the picture?
What is it all about?



Read the dialogue and answer the questions that follow. Write your answers on a sheet of paper or in your notebook.

#### **Vocabulary Words**

- stuff materials, supplies or equipment used in various activities
- prevent to keep from happening or existing

#### Picnic Time

On a weekend, the Manaloto family decided to go for a picnic. Along the way, they saw a lot of trees and cars. After one hour, they arrived at Clark Picnic Grounds. Johannes and Jean were so happy.

**Johannes:** Come, Jean! Let's ride on that bicycle.

**Jean:** What a nice bicycle! But, let's help mom and

dad first with our stuff.

Mr. Manaloto: Let's put the picnic mat under this mango

tree.

Mrs. Manaloto: All right. It is nice to stay here. Trees give us

shade.

**Johannes:** Why are there many trees here, mom?

Mrs. Manaloto: People planted them years ago. Trees give us

fruits, wood and medicine. They also help

prevent floods.

**Jean:** That is why trees are really important.

The family went home happily.

#### Questions:

- 1. Who are the characters in the dialogue?
- 2. Where did they go for a picnic?
- 3. What are the things they saw?

# Lesson 1


# Differentiating Common Nouns from Proper Nouns

Learning to differentiate common nouns from proper nouns is an important skill that we should learn. It helps us in identifying all of the objects around us.



## What's In

Name the nouns mentioned in the dialogue.



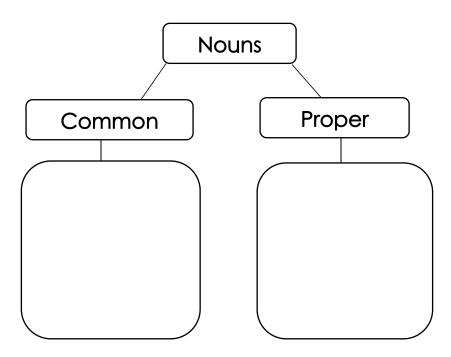


#### Notes to the Teacher

The teacher must consider the prerequisite skills needed in the development of this competency including the schema or background knowledge which may reinforce learning. This module will help the learners bridge the gap of learning to attain mastery of the lesson in its spiral progression.



Group the nouns mentioned in the dialogue by using the Tree Map below. Do this on a sheet of paper or in your notebook.





#### Remember:

- > Nouns are names of persons, places, things, animals or events. They may be classified as common or proper.
- ➤ Common nouns are common names of persons, places, things, animals or events. They start with a small letter (unless they begin a sentence).
  - Examples are trees, cars, shoes, fruits and mountain.
- Proper nouns are specific names of persons, places, things, animals or events. They always start with a capital letter.
  Examples are Jean, Johannes, Lolo Ando, Mango Tree, Mr.

Manaloto, Mrs. Manaloto and Clark Picnic Grounds.



### Guided Activity 1

Write  $\underline{C}$  if the underlined word is a common noun and  $\underline{P}$  if it is a proper noun. Write your answers on a sheet of paper or in your notebook.

 1. I love to eat <u>fruits</u> .
2. We live in <u>Pampanga</u> .
3. <u>Edwin Santiago</u> is our mayor.
4. My grandparents love to read newspapers.
5. Johanna is an obedient child.

#### **Guided Assessment 1**

Match each proper noun with the common noun that best names it. Write your answers on a sheet of paper or in your notebook.

В
A. country
B. planet
C. president
D. girl
E. fruits

### **Guided Activity 2**

Give a proper or common noun for each given noun mentioned in the dialogue. Write your answers on a sheet of paper or in your notebook.

1.	Jean
2.	Clark Picnic Grounds
3.	Mr. Manaloto
4.	fruits

#### **Guided Assessment 2**

5. tree -

The common nouns and proper nouns got mixed in the box. Write each noun under the proper heading. Write your answers on a sheet of paper or in your notebook.

church	toy	pencil	newspaper
tower	Taal Volcano	market	Dr. Cruz
Batangas city		John Lloyd Cruz	
Common Nouns		Proper Nouns	

### **Independent Activity 1**

Color the proper nouns red and yellow for common nouns. Do the activity on a sheet of paper or in your notebook.

Rose	Miss Reyes	girl	toothpaste
friend	planet	MMDA	April
Duhat Street	Boracay	store	bird

### **Independent Assessment 1**

Write  $\underline{C}$  for common nouns and  $\underline{P}$  for proper nouns on a sheet of paper or in your notebook.

1.	teacher
2.	Colgate
3.	restaurant
4.	Pasig River
5.	dav

### **Independent Activity 2**

Draw a line to match the proper noun to its common noun. Do this activity on a sheet of paper or in your notebook.

mall	• English
boy	San Fernando
city	SM Pampanga
subject	Nathaniel
day	Monday

#### Independent Assessment 2

Fill in the blank spaces with a common or proper noun. Write your answers on a sheet of paper or in your notebook.

Common Nouns	Proper Nouns
girl	
	Miss Elena
town	
	San Agustin Integrated School
movie	



## What I Have Learned

Nouns are naming words.

Common Nouns are common names of persons, places, things, animals or events. They start with a small letter (unless they begin a sentence).

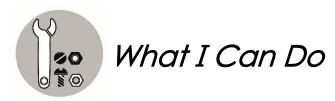
Proper nouns are specific names of persons, places, things, animals or events. They always start with a capital letter.

## Common Nouns

girl child
country town
toys car
fruit day

## **Proper Nouns**

John Ella
Philippines San Fernando
Lego Honda
Banana Tuesday



Identify the underlined word in each sentence. Write <u>CN</u> if it is a common noun and <u>PN</u> if it is a proper noun. Write your answers on a sheet of paper or in your notebook.

1. <u>Tomas</u> had a birthday party on Wednesday.
2. Thanksgiving and Christmas are my favorite
holidays.
3. We enjoyed our field trip at <u>Dinosaurs Island</u> .
4. City of San Fernando is known for its <u>Giant</u>
<u>Lantern Festival</u> .
5. <u>Trees</u> give us shade.
Assessment
Choose a common or proper noun to fill in each blank. Write you answers on a sheet of paper or in your notebook.
1. I am so happy that today is (Monday/monday)
2. My dad is going to take me to the (Store/store)
3. We are going to buy some (Toys/toys)
4. My mom makes pizza every (Tuesday/tuesday
5. I saw my last night. <i>(Friend/friend)</i>

# Additional Activities

Choose the letter of the correct answer. Write your answers on a sheet of paper or in your notebook.

1. Use a <b>proper noun</b> to complete this sentence.			
plays with me at school.			
a. He	b. Jose	c. My friend	
2. Which noun best completes the sentence?			
We always travel to the beach in			
a. April	b. april	c. Monday	
3. Which noun best completes the sentence?			
	I live in	•	
a. pampanga	ı b. here	c. Pampanga	
4. Which noun best completes the sentence?			
My dog	barks	all the time.	
a. brown	b. rusty	c. Rusty	
5. Use a <b>common noun</b> to complete this sentence.			
	·		
Mother goes t	o the	every Saturday.	
a. market	b. Market	c. Supermarket	

#### 9.E .δ J. P Ы J. C 4. C Guided Activity What's More

d. C a. ſ (₽. 14) I tnamssassA Guided

3. E A . 2 2. D

## Mhat's In

- 16au - Johannes pictures Encircled

- Mrs. Manaloto
- bicyle - Mr. Manaloto
- Mango tree
- CCL2 stiunt -

## What I know

J. Jean,

2. Clark Picnic Mrs. Manaloto Mr. Manaloto, 10hannes,

bicycle 3. trees, cars, **Crounds** 

Answer Key

## Independent Activity

Boracay -Duhat Street and Reyes, -MMDA, April, Red - Rose, Miss

and bird planet, friend, store, toothpaste Yellow – girl,

## I tnamssassA Independent

3. C 2° C 2. P J. C 4. P

## **Guided Activity 2** What's More

-Answers may vary.

**Guided Assessment 2** 

	warket
	lionaq
Sun	
John Lloyd	tower
Dr. Cruz	uemsbabet.
City	
Batangas	Yot
Volcano	
Idal	cynkcy
Proper	นอนเนอา

## What I Can Do

**Assessment** 3. PN 5. CN 5. CN Md .4 NG.I

5. friend 4. Tuesday 3. toys 2. store 1. Monday

### Activities **InnoitibbA**

Э. Е b.δ D. S J. 4 d.[

## 2 Yiivito A Independent

day - Monday subject -English Fernando city – San boy-Nathaniel **Lambanga** M2 - Ilbm

· KUDA Yom si⊕wenA -(bade 8) S tnemssessA Independent



#### References

"5 Noun Lessons You Need to Teach In 1St Grade - Part 3". 2020.

Frogsfairiesandlessonplans.Com. https://www.frogsfairiesandlessonplans.com/search? q=common+and+proper+nouns

Hipolito, Myrna, Magdalena Rosopa, Porfiria Santos, Marimel Jane Polita, Eliza Cerveza, Rose Ann Pamintuan, Nerissa Lomeda, and Amcy Esteban. 2013. English 2 Learner'S Material. 1st ed. Philippines: Department of Education

"K To 12 Curriculum Guide In English". 2016. Deped.Gov.Ph. https://www.deped.gov.ph/wp-content/uploads/2019/01/English-CG.pdf.

Department of Education. "K To 12 Most Essential Learning Competencies With Corresponding CG Codes". Pasig City: Department of Education Central Office, 2020.

## For inquiries or feedback, please write or call:

Department of Education-Bureau of Learning Resources (DepEd-BLR)

Ground Floor, Bonifacio Bldg., DepEd Complex Meralco Avenue, Pasig City, Philippines 1600

Telefax: (632) 8634-1072; 8634-1054; 8631-4985

Email Address: blr.lrqad@deped.gov.ph \* blr.lrpd@deped.gov.ph