




English Quarter 1 – Module 2: Recognizing the Alphabets and Words with Medial /e/



English – Grade 2 Alternative Delivery Mode Quarter 1 – Module 2: Recognizing the Alphabets and Words with Medial /e/ First Edition, 2020

Republic Act 8293, section 176 states that: No copyright shall subsist in any work of the Government of the Philippines. However, prior approval of the government agency or office wherein the work is created shall be necessary for exploitation of such work for profit. Such agency or office may, among other things, impose as a condition the payment of royalties.

Borrowed materials (i.e., songs, stories, poems, pictures, photos, brand names, trademarks, etc.) included in this module are owned by their respective copyright holders. Every effort has been exerted to locate and seek permission to use these materials from their respective copyright owners. The publisher and authors do not represent nor claim ownership over them.

Published by the Department of Education Secretary: Leonor Magtolis Briones Undersecretary: Diosdado M. San Antonio

Development Team of the Module				
Writers: Editor: Reviewer: Illustrators: Layout Artists:	Liezl D. De Jesus Rodel D. Lintag Rodel D. Lintag Apple Bloody Rose M. Valencia, Liezl D. De Jesus Liezl D. De Jesus			
Management Team:	Nicolas T. Capulong, PhD, CESO V Librada M. Rubio, PhD Ma. Editha R. Caparas, EdD Nestor P. Nuesca, EdD Ramil G. Illustre PhD Rodel D. Lintag Liezl D. De Jesus			

Printed in the Philippines by _____

Department of Education – Region III			
Office Address:	Diosdado Macapagal Government Center		
	Maimpis City of San Fernando (P)		
Telefax:	(045) 598-8580 to 89; (045) 402-7003 to 05		
E-mail Address:	región3@deped.gov.ph		

2

English Quarter 1 – Module 2: Recognizing the Alphabets and Words with Medial /e/



Introductory Message

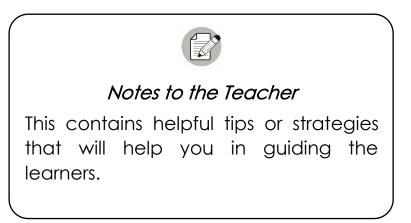
For the facilitator:

Welcome to the <u>English 2</u> Alternative Delivery Mode (ADM) Module on <u>Recognizing the Alphabets and Words with Medial /e/</u>.

This module was collaboratively designed, developed and reviewed by educators both from public and private institutions to assist you, the teacher or facilitator in helping the learners meet the standards set by the K to 12 Curriculum while overcoming their personal, social, and economic constraints in schooling.

This learning resource hopes to engage the learners into guided and independent learning activities at their own pace and time. Furthermore, this also aims to help learners acquire the needed 21st century skills while taking into consideration their needs and circumstances.

In addition to the material in the main text, you will also see this box in the body of the module:



As a facilitator, you are expected to orient the learners on how to use this module. You also need to keep track of the learners' progress while allowing them to manage their own learning. Furthermore, you are expected to encourage and assist the learners as they do the tasks included in the module.

For the learner:

Welcome to the <u>English 2</u> Alternative Delivery Mode (ADM) Module on <u>Recognizing the Alphabets and Words with Medial /e/.</u>

This module was designed to provide you with fun and meaningful opportunities for guided and independent learning at your own pace and time. You will be enabled to process the contents of the learning resource while being an active learner.

This module has the following parts and corresponding icons:

C	What I Need to Know	This will give you an idea of the skills or competencies you are expected to learn in the module.
	What I Know	This part includes an activity that aims to check what you already know about the lesson to take. If you get all the answers correct (100%), you may decide to skip this module.
22	What's In	This is a brief drill or review to help you link the current lesson with the previous one.
	What's New	In this portion, the new lesson will be introduced to you in various ways such as a story, a song, a poem, a problem opener, an activity or a situation.

9	What is It	This section provides a brief discussion of the lesson. This aims to help you discover and understand new concepts and skills.
A BC	What's More	This comprises activities for independent practice to solidify your understanding and skills of the topic. You may check the answers to the exercises using the Answer Key at the end of the module.
	What I Have Learned	This includes questions or blank sentence/paragraph to be filled in to process what you learned from the lesson.
	What I Can Do	This section provides an activity which will help you transfer your new knowledge or skill into real life situations or concerns.
	Assessment	This is a task which aims to evaluate your level of mastery in achieving the learning competency.
TO DO	Additional Activities	In this portion, another activity will be given to you to enrich your knowledge or skill of the lesson learned.
9.	Answer Key	This contains answers to all activities in the module.

At the end of this module you will also find:

References

This is a list of all sources used in developing this module.

The following are some reminders in using this module:

- 1. Use the module with care. Do not put unnecessary mark/s on any part of the module. Use a separate sheet of paper in answering the exercises.
- 2. Don't forget to answer *What I Know* before moving on to the other activities included in the module.
- 3. Read the instruction carefully before doing each task.
- 4. Observe honesty and integrity in doing the tasks and checking your answers.
- 5. Finish the task at hand before proceeding to the next.
- 6. Return this module to your teacher/facilitator once you are through with it.

If you encounter any difficulty in answering the tasks in this module, do not hesitate to consult your teacher or facilitator. Always bear in mind that you are not alone.

We hope that through this material, you will experience meaningful learning and gain deep understanding of the relevant competencies. You can do it!



What I Need to Know

This module will assist you in facilitating the lesson to the learners, particularly the alphabets and words with medial e. It will also help learners develop their decoding skills.

Please supervise the learner during the learning activities. Answers are written at the back of this module. Inculcate to the learners the virtue of honesty while answering this module.

At the end of this module, you are expected to:

- 1. recognize the letters of the English and Filipino alphabets; and
- 2. recognize words with medial /e/.



What I Know

- ➤ The English Alphabet has 26 letters, while the Filipino Alphabet has 28 letters.
- > There are letters in the Filipino Alphabet (Alpabetong Filipino) that are not present in the English Alphabet. These letters are <u>ng</u> and <u> \tilde{n} </u>.
- Letters make up a word. Each letter in a word is represented by a letter sound.

Some words have the *medial e sound*. Here are some examples. web, net, bed, ten

Name the given letters of the Filipino alphabet. Now, copy the letters that belong to the English Alphabet on a sheet of paper or in your notebook.

Aa	Bb	Сс	Dd
Ee	Ff	Gg	Hh
Ii	Jj	Kk	LI
Mm	Nn	Ññ	NG ng
Oo	Рр	Qq	Rr
Ss	T†	Uu	Vv
Ww	Xx	Yy	Zz

Questions:

How many letters are in the Filipino alphabet?

How many letters do not belong to the English Alphabet?

Which are these two letters?

Now, write the missing letters of the English Alphabet on a sheet of paper or notebook.

1.Aa	Bb		Dd
2	Ff	Gg	
3.Ii		Kk	LI
4.Mm	Nn		
5		Ss	T†
6	Vv	Ww	
7.Yy			

LessonRecognizing the Alphabetsand Words with Medial /e/

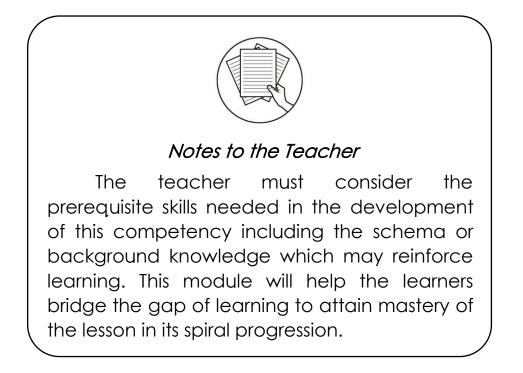
Learning to recognize the alphabets and words with medial /e/ is a skill that each learner should learn. When we talk about alphabets, we are also dealing with sounds. Knowing how to recognize alphabets will help the learners to produce the appropriate sounds.



What's In

As we learned, a word is made up of letters and in reading words, we have to sound out all the letters together. There are words that could be read or decoded by blending the sounds of the letters.

The word **bed** is made up of three (3) letters. These are letters b-e-d. Each of the letters is represented by a sound. Letter b, the beginning letter, has the /b/ sound. Letter d, the final or end letter, has the /d/ sound, while letter e, being the medial letter, has the short /e/ sound.





What's New

Write the beginning or initial letter of each word on a sheet of paper or in your notebook.

1en	en	_eg
A P		CE .
2. <u>et</u>	eb	_est
3ell	et	_ent

Questions:

- 1. How are words similar?
- 2. What is their medial sound? _____

Remember:

- > The English Alphabet has 26 letters.
- The Filipino Alphabet has 28 letters.
- There are two letters in the Filipino Alphabet that are *not* present in the English Alphabet. These are letters <u>ng</u> and <u>n</u>.



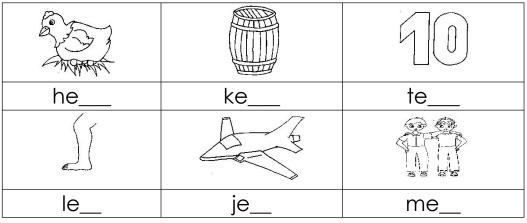
Write the letters before, between and after the given letters of the English Alphabet. Do the activity on a sheet of paper or in your notebook.

1. Cc	Dd		
2		00	Рр
3. Ww			Zz
4		Jj	Kk
5. LI	Mm		
6		Tt	Uu
7. Aa	Bb		



Guided Activity 1

Write the final or ending letter of each word. Write your answer on a sheet of paper or in your notebook.



Guided Assessment 1

Write the next three letters of the given Filipino Alphabet. Do the activity on a sheet of paper or in your notebook.

	/	 1	
	Aa		
2.	Ee		
3.	Jj		
4.	Nn Qq		
5.	Qq		

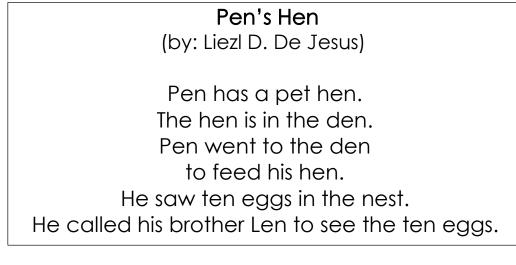
Guided Activity 2

Copy this in your notebook and write the missing letters of the Filipino Alphabet.

Aa		Сс	Dd		Ff
	Hh			Kk	
Mm	Nn			Oo	Рр
Qq			T†	Uu	
	Xx	Yу			

Guided Assessment 2

Read the given rhyme and observe how the sounds of words end. Orally, read and answer the questions that follow.



- 1. Who has a pet? _____
- 2. What is his pet? _____
- 3. How many eggs does the hen have? _____
- 4. Where is the hen? _____

Read the answers you have given.

Pen	hen
ten	den

Read and answer the questions orally.

- How are the words similar?
- What medial sound do they all have?
- Give the sound of medial /e/.

Independent Activity 1

A.Do the following activities on a sheet of paper or in your notebook.

1. Write the big and small letters of the English Alphabet.

Aa			
		Zz	

2. Write the big and small letters of the Filipino Alphabet.

Aa			
			Zz

B. Answer the questions orally.

1. How many letters does the English Alphabet have?

2. How many letters does the Filipino Alphabet have?

3. What two letters does the Filipino Alphabet have that are not present in the English Alphabet?

4. What is the medial letter of the words hen, ten and men?

5. What is a word made up? _____

6. Why is it important to know these alphabets?

Independent Assessment 1

In which alphabets are the following letters found? Write your answers on a sheet of paper or in your notebook. (*Note: There are numbers that may have 2 answers.*)

1. Kk	English	Filipino
	Alphabet	Alphabet
2. NGng	English	Filipino
	Alphabet	Alphabet
3. Zz	English	Filipino
	Alphabet	Alphabet
4. Xx	English	Filipino
	Alphabet	Alphabet
5. Ññ	English	Filipino
	Alphabet	Alphabet

Independent Activity 2

Read the sentences and answer the questions that follow. Write your answers on a sheet of paper or in your notebook.

Sentences	Choices
1. Ted has a big red bell in his belt.	Ted
Who has a big bell?	Red
	Med
2. Ben saw a keg in the den.	den
What did Ben see?	keg
	ten
3. Jen fed the ten hens at 10:00 am. What time did Jen feed the ten hens?	11:00 am 12:00 am 10:00 am
4. Mother and Red went to the market. Where did Mother and Red go?	church market school
5. Ten men helped clean the jet. Who helped clean the jet?	Ben ten men

Independent Assessment 2

Draw inside the boxes objects that begin with the following letters. Do this activity on a sheet of paper or in your notebook.

f	m		S
р	b	d	t
n	h	g	С

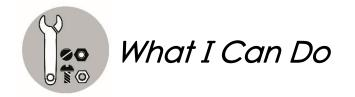


What I Have Learned

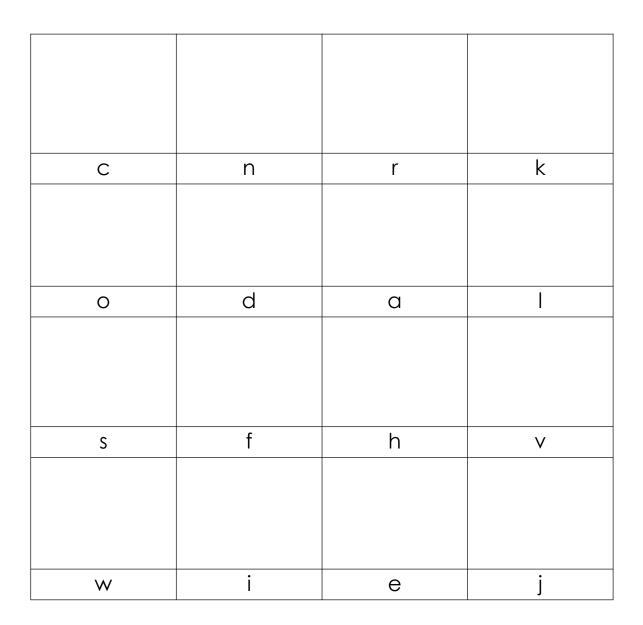
Remember:

- > The English Alphabet has 26 letters.
- > The Filipino Alphabet has 28 letters.
- There are two letters in the Filipino Alphabet that are *not* present in the English Alphabet. These are letters ñ and ng.
- Letters make up a word. The English Alphabet has 26 letters, while the Filipino Alphabet has 28 letters. Each letter in a word is represented by a letter sound.
 - Some words have the medial /e/ sound. Here are some examples.

web	net	bed	ten
men	pet	Ben	Red
keg	jet	leg	bell



Draw inside the boxes objects that begin with the following letters. Do this activity on a sheet of paper or in your notebook.



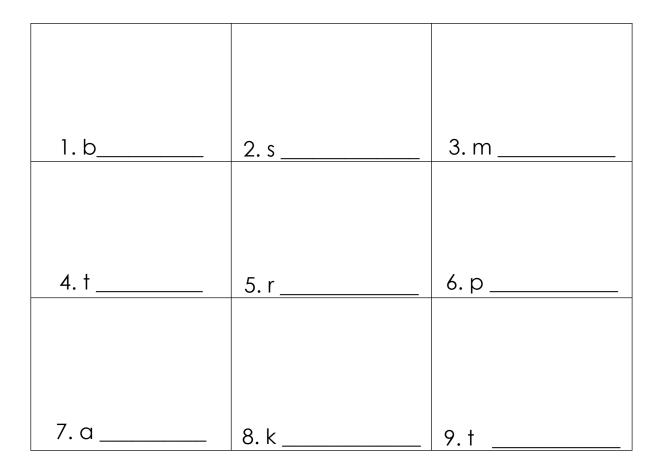


Write the letters of the English Alphabet in order. Do this activity on a sheet of paper or in your notebook.

 		, î		
 		·····		ų
	· · · · · · · · · · · · · · · · · · ·	1		
 · · · · · · · · · · · · · · · · · · ·	<u> </u>	e		
 				-
 	· · · · · · · · · · · · · · · · · · ·	<u></u>	r	
	9			



Write a word with medial /e/ and begins with each letter. Do this on a sheet of paper or in your notebook.



$\begin{array}{c c c c c c c c c c c c c c c c c c c $	Answ	er Key		
$\begin{array}{c c c c c c c c c c c c c c c c c c c $	·punos		- א מאעפנצ שטא גטנא	
$\begin{array}{c c c c c c c c c c c c c c c c c c c $			S tnemssessA tnebneqebri	
$\begin{array}{c c c c c c c c c c c c c c c c c c c $,		5. Filipino Alphabet	
$\begin{array}{c ccccccccccccccccccccccccccccccccccc$			4. English and Filipino Alphabets	
$\begin{array}{c ccccccccccccccccccccccccccccccccccc$			2. Filipino Alphabat Angle Alphabat 2.	
$ \begin{array}{c ccccccc} \hline \end{tabular}{ \begin{tabular}{c ccccccccccccccccccccccccccccccccccc$,		1. English and Filipino Alphabets	
$ \begin{array}{c ccccccccccccccccccccccccccccccccccc$			I tnemzzezzA tnebnegebnI	
$\frac{\lambda_{a}}{\lambda_{a}} \begin{array}{c c c c c c c c c c c c c c c c c c c $				
$ \begin{array}{c ccccccccccccccccccccccccccccccccccc$	-			
$ \begin{array}{c ccccccccccccccccccccccccccccccccccc$				
$ \begin{array}{c ccccccccccccccccccccccccccccccccccc$				
$\begin{array}{c ccccccccccccccccccccccccccccccccccc$	Z7 ·/		6. to help us form	
$\begin{array}{c ccccccccccccccccccccccccccccccccccc$		(Asilbn∃)	5. letters	
$\begin{array}{c ccccccccccccccccccccccccccccccccccc$		I ndependent Activity 1		
Main Nin Co Pain Sho Cc D D C T Lee Ff Fe Ff Fe Ff Fe Ff Fe Ff Fe Ff Fe Fe <th></th> <th>uəp .4</th> <th></th>		uəp .4		
Algo by Cc Dd Algo by Cc Dd B E F<				
Aa Bb Cc Dd P E T E F <th></th> <th></th> <th></th>				
Aa Bb Cc Dd Bb Cc Dd Aa Bb Calided Assessment 2 1		neg .[
Na Bb Cc Dd Na Na Na Na Na Na Na Na Na <td< th=""><th></th><th>S tnəmzzəzzA bəbinD</th><th></th></td<>		S tnəmzzəzzA bəbinD		
Aa Bb Cc Dd P F <th></th> <th></th> <th>I! 1! KK FI</th>			I! 1! KK FI	
Ala Bb Cc Dd Bb Cc Dd A M				
λa Bb Cc Dd Bb Cc Dd λa Bb Cc Dd P S X Y λa Bb Cc Dd P S X Y V Mm Mn N N N S X Y V<			10-102 (00-102) (00-1	
Add Bb Cc Dd Add Add Add Add Add Add Add	ret per red		۲ viivity A tnəbnəqəbnl	
MA MA <td< th=""><th></th><th></th><th></th></td<>				
Jun Vv Ww Xx Y Jun Vin C I J L Jun Vin Vin Vin Vin V Jun Vin Vin Vin Vin Vin Jun Vin Vin Vin Vin Vin Vin Jun Vin Vin Vin Vin Vin Vin Vin Jun Vin Vin Vin Vin Vin Vin Vin Vin Jun Vin Vin Vin Vin Vin Vin Vin Vin Jun Vin Vin <t< td=""><td></td><td></td><td>ZZ Å</td></t<>			ZZ Å	
301 BL 22 If 11 1) KK II 11 1) KK II 26 Et C6 I 28 HV C0 29 M M 11 1) KK II 27 M M 29 K M 20 M M 21 E I 21 T T 23 X X 20 M M 21 E I 23 X X 23 X X 24 H I 25 M M		[tnamssassA babiu2	XX WW VV υU	
$ \begin{array}{c ccccccccccccccccccccccccccccccccccc$			Qq Rr Ss Tt	
III]I]KKII E EL \overline{Q} II \overline{C} I Z BPCCDQII \overline{C} I Z BPCCDQII \overline{C} I			d ^q oO nN mM	
E6 E4 C8 HV 79 Bp Cc Dq			וי זי אגי דו	
79 BD CC DQ B E E J EG EL			АН 80 ТТ 93	
		B E	Aa Bb Cc Dd	
Image:	English Alphabet	Filipino Alphabet	Alphabet)	
	What is It	Guided Activity 2	Asilgn∃) tnəmzsəzzA	



References

Hipolito, Myrna, Magdalena Rosopa, Porfiria Santos, Marimel Jane Polita, Eliza Cerveza, Rose Ann Pamintuan, Nerissa Lomeda, and Amcy Esteban. 2013. English 2 Learner'S Material. 1st ed. Philippines: Department of Education

"K To 12 Curriculum Guide In English". 2016. Deped.Gov.Ph. https://www.deped.gov.ph/wpcontent/uploads/2019/01/English-CG.pdf.

Department of Education. "K To 12 Most Essential Learning Competencies With Corresponding CG Codes". Pasig City: Department of Education Central Office, 2020.

For inquiries or feedback, please write or call:

Department of Education-Bureau of Learning Resources (DepEd-BLR)

Ground Floor, Bonifacio Bldg., DepEd Complex Meralco Avenue, Pasig City, Philippines 1600

Telefax: (632) 8634-1072; 8634-1054; 8631-4985

Email Address: blr.lrqad@deped.gov.ph * blr.lrpd@deped.gov.ph